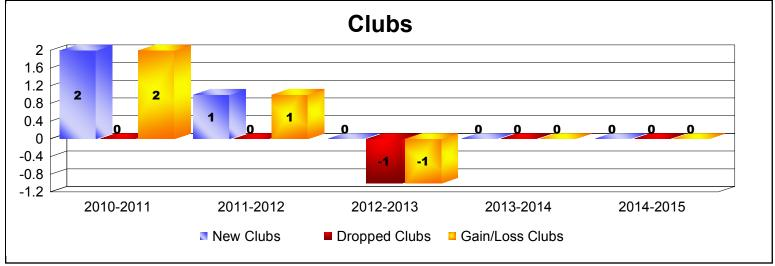
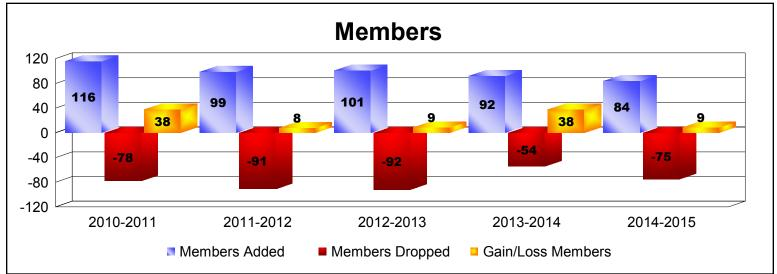
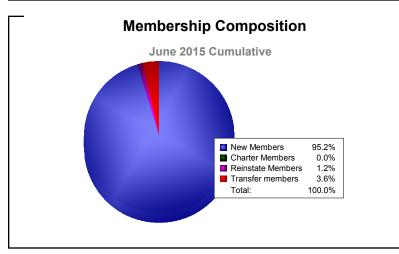
District 112 A

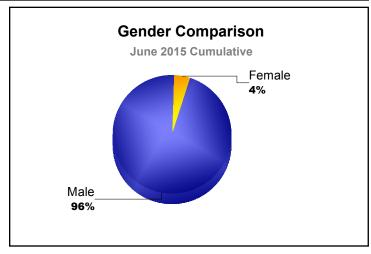
As of June 2015 Cumulative

Year	New Clubs	Dropped Clubs	Gain/ Loss Clubs	New Members	Charter Members	Reinstate Members	Transfer Members	Total Member Added	Total Members Dropped	Gain/ Loss Members
2010-2011	2	0	2	70	43	1	2	116	-78	38
2011-2012	1	0	1	73	22	2	2	99	-91	8
2012-2013	0	-1	-1	96	0	2	3	101	-92	9
2013-2014	0	0	0	91	0	1	0	92	-54	38
2014-2015	0	0	0	80	0	1	3	84	-75	9
Average	1	0	0	82	13	1	2	98	-78	20









MBR0065 Page 1 of 1 7/23/2015 9:09:06AM